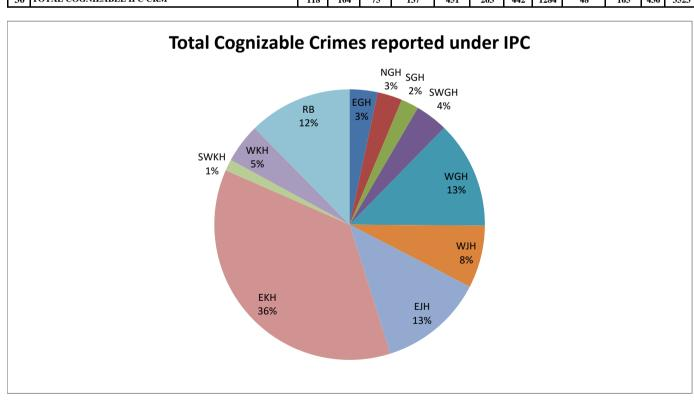
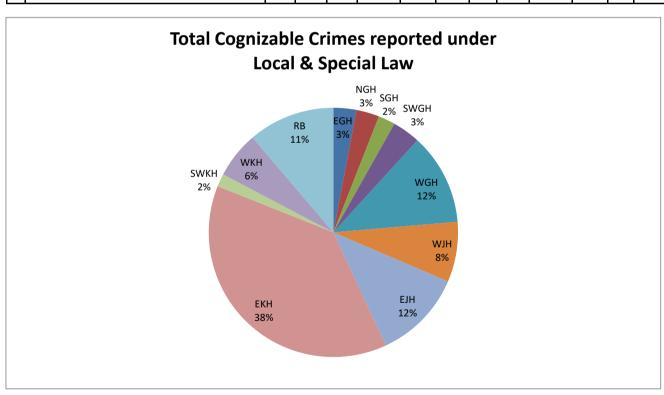
District-wise Cognizable Crimes (under IPC) Reported in Meghalaya During the year 2017

Sl.	Crime Heads	ЕСН	NCH	SCH	SWGH	WGH	WJH	ЕШ	EKH	SWKH	WKH	DD	Total
No	Crime Heads	EGH	NGH	SGH	SWGH	WGH	WJH	EJH	EKH	SWKH	WKH	KD	Total
1	Murder	6	3	2	5	9	15	9	18	1	10	9	87
2	Attempt To Commit Murder	4	1	1	1	9	12	6	10	1	2	2	49
3	C.H. Not Amounting Murder	1	0	0	0	3	0	1	1	0	0	1	7
4	Rape	12	3	0	5	9	6	13	18	3	5	45	119
5	Attempt To Commit Rape	0	0	0	0	4	1	0	3	0	1	11	20
6	Kidnapping & Abduction	6	11	10	7	33	4	13	51	3	2	10	150
7	Dacoity	1	1	3	0	4	1	2	4	4	0	8	28
8	Robbery	3	0	1	1	8	11	6	22	1	2	9	64
9	Criminal Trespass/Burglary	0	0	6	2	42	5	12	175	3	23	16	284
10	Thefts	34	4	5	55	138	59	47	424	9	25	76	876
11	Riots	0	0	0	0	0	0	0	0	0	0	5	5
12	Criminal Breach Of Trust	1	0	4	0	13	3	7	20	2	1	3	54
13	Cheating	8	3	0	3	12	14	14	130	0	9	17	210
14	Forgery	3	0	0	0	4	1	3	16	1	0	0	28
15	Counterfeiting	0	0	0	0	1	0	1	0	0	0	0	2
16	Arson	0	0	0	0	5	5	1	33	5	6	16	71
17	Grievous Hurt	4	2	3	5	8	21	19	43	0	1	8	114
18	Dowry Deaths	0	0	0	0	0	0	0	0	0	0	1	1
	Assault On Women With Intent To Outrage Her Modesty	3	2	0	8	8	8	10	34	2	5	8	88
20	Insult To The Modesty Of A Women	0	0	0	0	8	0	0	13	0	0	0	21
21	Cruelty By Husband Or Relatives	0	0	0	2	7	0	0	9	0	2	0	20
22	Importation Of Girls From Foreign Country	0	0	0	0	0	0	0	0	0	0	0	0
23	Death By Negligence	4	1	3	6	14	14	30	34	2	5	36	149
24	Causing Injuries Under Rash Driving	0	2	0	6	18	12	21	38	0	11	28	136
25	Offences Against State	12	2	6	0	1	1	0	0	0	5	0	27
26	Extortion	9	0	7	6	20	6	6	9	1	0	4	68
27	Human Trafficking (Sec.370& 370 A IPC)	0	0	0	0	0	0	0	0	0	0	0	0
28	Unnatural Offences	0	0	0	0	1	1	0	2	0	0	0	4
29	Other IPC Crimes	7	69	24	25	72	63	221	177	10	50	123	841
30	TOTAL COGNIZABLE IPC CRM	118	104	75	137	451	263	442	1284	48	165	436	3523



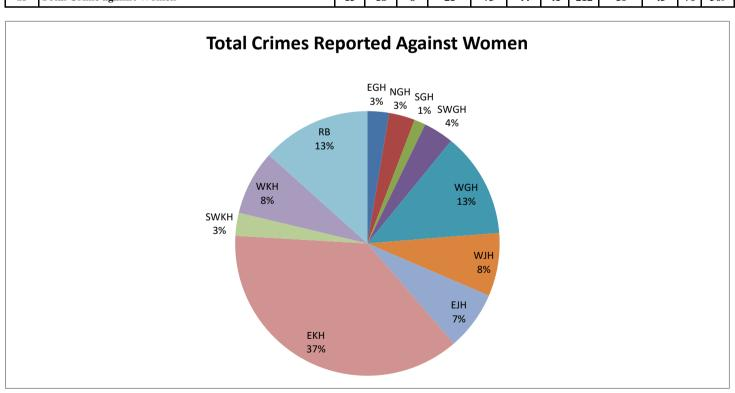
District-wise distribution of Cognizable Crimes (under SLL) Reported in Mehalaya during the year 2017

Sl.	Crime Heads	EGH	NGH	SGH	SWGH	WGH	WJH	EJH	EKH	SWKH	WKH	RB	Total
1	Arms Act	0	0	3	0	5	3	0	0	1	3	0	15
2	N.D.P.S. ACT	0	0	0	0	0	1	0	54	0	0	1	56
3	Gambling Act	0	0	0	0	0	0	0	0	0	0	0	0
4	Excise Act	0	0	0	1	0	0	0	0	0	13	0	14
5	Exolosive Act / E.S. Act	0	0	0	0	0	1	0	0	0	0	1	2
6	Immoral Traffic (P) Act	0	0	0	0	0	0	0	0	0	0	0	0
7	Essential Commodities Act, 1955	0	0	0	0	0	0	0	1	0	0	0	1
8	Dowry Prohibition Act, 1961	0	0	0	0	0	0	0	0	0	0	1	1
9	Copyright	0	0	0	0	0	0	0	1	0	0	0	1
10	Forest Act, 1927	0	0	0	0	0	0	0	0	0	0	0	0
11	Information Technology Act, 2000	0	0	0	0	0	0	0	27	1	2	3	33
12	Electricity Act,2003	0	0	0	0	0	0	0	1	0	0	0	1
13	Unlawful Activities (Prevention) Aact, 1967	0	0	0	0	0	0	0	0	0	0	0	0
14	Prevention Of Damage To Public Property Act, 1984	0	0	0	0	0	9		1	0	0	1	11
15	Foreigners Act, 1946	0	0	0	4	2	2	0	2	5	0	0	15
16	Juvenile Justice (Care And Protection Of Children) Act, 2000	0	0	0	0	0	0	0	4	0	0	0	4
17	POCSO Act(2012)	0	13	8	0	11	29	18	119	10	33	1	242
18	Other SLL Crimes	0	0	1	1	0	0	0	6	1	23	0	32
19	TOTAL CRIMES UNDER SLL	0	13	12	6	18	45	18	216	18	74	8	428
20	TOTAL COGNIZABLE CRIMES	118	117	87	143	469	308	460	1500	66	239	444	3951



District-Wise Cognizable Crimes Against Women reported in Meghalaya During the Year 2017

Sl. No.	CrimeHead	EGH	NGH	SGH	SWGH	WGH	WJH	ЕЈН	ЕКН	SWKH	WKH	RB	Total
1	Murder of Women	0	0	0	0	0	0	0	0	0	0	0	0
2	Dowry Deaths	0	0	0	0	0	0	0	0	0	0	1	1
3	Abetment to Suicide of Women	0	0	0	0	0	0	0	0	0	0	1	1
4	Miscarriage	0	0	0	0	0	0	0	0	0	0	0	0
5	Acid Attack	0	0	0	0	0	0	0	0	0	0	0	0
6	Attempt to Acid Attack	0	0	0	0	0	0	0	0	0	0	0	0
7	Cruelty by Husband or his relatives	0	0	0	2	7	0	0	9	0	2	0	20
8	Kidnapping and Abduction of Women	0	0	0	6	26	0	0	15	0	0	9	56
9	Human Trafficking	0	0	0	0	0	0	0	0	0	0	0	0
10	Selling of Minor Girls	0	0	0	0	0	0	0	0	0	0	0	0
11	Buying of Minor Girls	0	0	0	0	0	0	0	0	0	0	0	0
12	Rape	12	3	0	5	9	6	13	18	3	5	45	119
13	Attempt to Commit Rape	0	0	0	0	4	1	0	3	0	1	11	20
14	Assault on Women with Intent to Outrage her Modesty	3	2	0	8	8	8	10	34	2	5	8	88
15	Insult to the Modesty of Women	0	0	0	0	8	0	0	13	0	0	0	21
16	Total IPC Crimes against Women	15	5	0	21	62	15	23	92	5	13	75	326
17	Dowry Prohibition Act	0	0	0	0	0	0	0	0	0	0	1	1
18	Immoral Traffic (Prevention) Act	0	0	0	0	0	0	0	0	0	0	0	0
19	Protection of Women from Domestic Violence Act	0	0	0	0	0	0	0	0	0	0	0	0
20	Cyber Crimes/Information Technology Act	0	0	0	0	0	0	0	1	1	1	0	3
21	Protection of Children from Sexual Violence Act	0	13	8	0	11	29	18	119	10	31	0	239
22	Indecent Representation of Women (Prohibition) Act	0	0	0	0	0	0	0	0	0	0	0	0
23	Prevention of Witchcraft/Witch Practices Act	0	0	0	0	0	0	0	0	0	0	0	0
24	Total SLL Crimes against Women	0	13	8	0	11	29	18	120	11	32	1	243
25	Total Crime against Women	15	18	8	21	73	44	41	212	16	45	76	569



District-Wise Cognizable Crimes Against Children reported in Meghalaya During the Year 2017

Sl. No	CrimeHead	EGH	NGH	SGH	SWGH	WGH	WJH	ЕЈН	ЕКН	SWKH	WKH	RB	Total
1	Murder					2	3		1		2		8
2	Infanticide												0
3	Rape					3		13				30	46
4	Assault on Women with Intent to Outrage her Modesty				4	1	2					4	11
5	Insult to the Modesty of Women (Girls Children)												0
6	Kidnapping & Abduction_Total		4			22	2		10	2	2	4	46
7	Foeticide												0
8	Abetment of Suicide of child												0
9	Exposure and Abandonment												0
10	Procuration of Minor Girls												0
11	Importation of Girls from Foreign Country												0
12	Buying of Minors for Prostitution												0
13	Selling of Minors for Prostitution												0
14	Prohibition of Child Marriage Act, 2006												0
15	Transplantation of Human Organs Act, 1994												0
16	Child Labour (Prohibition & Regulation) Act, 1986												0
17	Immoral Traffic (Prevention) Act, 1956												0
18	Juvenile Justice (Care and Protection of Children) Act, 2000								4				4
19	Protection of Children from Sexual Offences Act, 2012		13	8		11	29	18	119	10	33	1	242
20	Attempt to Commit Murder												0
21	Unnatural Offences												0
22	Human Trafficking (Section 370 & 370A IPC)												0
23	Other Crimes Committed Against children					9	4	0	1	0	1	7	22
24	Total Crimes Against Children	0	17	8	4	48	40	31	135	12	38	46	379

